Apprenticeship and Industry Training

Apprenticeship Curriculum Guide

Ironworker Reinforcing







Classification: Public

Program Guide

Description of the Trade	02
Apprenticeship Education Entrance Requirements	02
What to Expect	03
Apprenticeship Pathway to Certification	04
Core Competences	05
Determining Success	05
Thriving	05
Defined Learning	06
Course Content Overview	08
Period One Course Content	12
Period Two Course Content	17
Taxonomy Verb List	21

Description of the Trade

Ironworker (Reinforcing) tradespeople place and tie reinforcing material, join scaffolding, and perform post tensioning.

They place and tie reinforcing steel and post tension tendons.

In general, ironworker (reinforcing) tradespeople:

- read blueprints and specifications to lay out the work;
- unload and stack steel units so each piece can be hoisted as needed;
- erect and install scaffolding, construction cranes, derricks, and other hoisting equipment;
- assemble rigging (cables, pulleys, hooks) to move materials;
- attach cables from a crane or derrick and direct crane operators with hand signals or radios;
- select, cut, bend, position, and secure steel bars or wire mesh in concrete forms to reinforce the concrete, and
- perform post tensioning.

Apprenticeship Education Entrance Requirements

Apprenticeship education entrance requirements will **NOT** prevent an individual from registering into an apprentice education program as an apprentice, however they will restrict that individual's ability to register for the in-classroom training portion of the training until those requirements have satisfied the education entrance requirement for that trade. The minimum education entrance requirements for the Ironworker (Reinforcing) are:



- English 10-2 and Math 10-3
- OR a pass mark in all five Canadian General Educational Development (GED) tests or Canadian Adult Education Credential tests
- OR an Apprenticeship and Industry Training entrance examination.

To increase an individual's chances of success in classroom instruction for the Ironworker (Reinforcing) Apprenticeship Education Program, successful completion of English 30-2, Math 30-3, Physics 20 OR Chemistry 20 OR Science 20 are recommended.

What to expect

Apprenticeship is a training program that combines on-the-job and in-classroom training for a specific profession designated as a trade.

It may be a new form or model of learning to some individuals, however, has been the cornerstone to large portions of Alberta's industry training and economy for almost a century.

In the process of progressing through an apprenticeship education program, the learner experiences both the theoretical and practical components of their chosen discipline and will be assessed in both the classroom and working environments.

The following apprenticeship pathway to certification infographic is a visual representation of what a learner can expect while progressing though the Ironworker (Reinforcing) program.

- 3 -

Apprenticeship Pathway to Certification

Apply

Register (Pre-Apprenticeship)

- Choose a program.
- Meet the apprenticeship eligibility requirements.
- Complete the application and include any prior learning assessments.





Learn

Meet education entrance requirements or successfully complete the entrance exam.

- Continue as a sponsored or un-sponsored apprentice.
- Register for in-classroom instruction.

Sponsored Apprentices

Ironworker Reinforcing Period 1

- Classroom Instruction: 180 hours
- Competence-based assessments
- On-the-job learning: 1620 hours (sponsored)

Ironworker Reinforcing Period 2

- Classroom Instruction: 180 hours
- Competence-based assessments
- On-the-job learning: 1620 hours (sponsored)

Un-sponsored Apprentices

NOTE: Un-sponsored apprentices must find a Sponsor and complete an Apprenticeship Education Agreement to complete the requirements of an Apprenticeship Education Program.

Ironworker Reinforcing Period 1

- Classroom Instruction: 180 hours
- Competence-based assessments

Ironworker Reinforcing Period 2

- Classroom Instruction: 180 hours
- Competence-based assessments

Earn

Certification (sponsored apprentice)

- Post Secondary Education Credential
- Journeyperson Certificate





Core Competences

The foundation of an apprenticeship education program is defined by its core competences. These competences are what the training will focus on as the learner progresses through the Ironworker (Reinforcing) Apprenticeship Education Program.

A core competence is an observable skill that is demonstrated by the learner. Competences are identified by industry subject matter experts and cover the job-related tasks and activities that an Ironworker (Reinforcing) will be required to perform in the course of their employment.

Determining Success

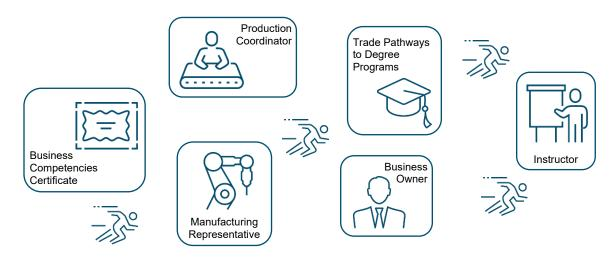
Grades for the theory component of classroom instruction are calculated and based on a cumulative weighted average. To complete a period of classroom instruction successfully, an apprentice must achieve a minimum cumulative weighted average of 65% across all sections in the classroom instruction component of their apprenticeship education program with no grades below 50% in any one section.

Lab and shop components are calculated as a cumulative weighted average requiring a minimum of 65% with a minimum grade of 65% in each section.

Thriving

Successful completion of the Ironworker (Reinforcing) Apprenticeship Education Program is an accomplishment that should be celebrated and can continue to be a successful provider and career choice for a lifetime.

It can also become a useful lever that opens doors leading to future career choice enhancers and/or create alternate professions pathways. This may include some of the following:



Defined Learning

Core competence (Major category)

The section introduction paragraph outlines the intent of the skill set listed below and how it connects to other skill sets such as competency groups and competency levels in the case of a multi-period group (i.e. Electrical I, Electrical II).

The major category is the grouping of work-related tasks that combine to form an identifiable portion of the trade.

Competence statement

This statement is a core competence as identified by industry. It is followed by the **weighting**, which provides and supports a guideline for instructional focus and assessment structure.



NOTE: Competence Statements will be identified by this symbol.

Weighting %

Each competence is assigned a weighting (in percent) by industry to reflect the amount of available time that is dedicated to it, on average, in the learning environment. This percentage is then converted to hours based on the total hours available for the entire training period. All percentages will total 100%.

Example: Core Competence

TOTAL	100%
Cutting and Fabrication	26%
Rigging: Hoisting, Lifting and Load-Moving	28%
Drawing and Specifications	10%
Tools, Equipment, and Instruments	9%
Foundational Skills, Job Responsibilities and Procedures	27%

Supporting competence

A supporting competence is a skill that supports the learning of the competence statement. This competence is a teachable skill that can be assessed to measure the abilities and progress of the learner (see Taxonomy).

It also has an assigned weighting (in percent) that will total 100% however is derived based on the assigned core competence percentage.

Example: Supporting Competence (Drawing and Specifications)- 10%			
Interpret drawings	22% (of 10%)		
Interpret specifications.	22% (of 10%)		
Layout projects using drawings and/or specifications	56% (of 10%)		
TOTAL	100% of 10%		

Taxonomy

Taxonomies are a cognitive framework of learning behaviours organized hierarchically in categories: knowledge, comprehension, application, analysis, evaluation, and synthesis. Taxonomy is used as a tool to identify and create learning objectives that define and measure the learning experience for all stakeholders involved.

For the purposes of Alberta's apprenticeship education programs, **supporting competences** are classified into three of these categories; Taxonomy I – *Know it*, Taxonomy II – *Do it* and Taxonomy III – *Solve it*.

These categories identify the type of skill set that will be applied to be successful.

Some supporting competences have multiple taxonomies that will require the training to address different skill sets.



NOTE: A Taxonomy verb list is also attached in the appendix to demonstrate the level and/or complexity of a given taxonomy.

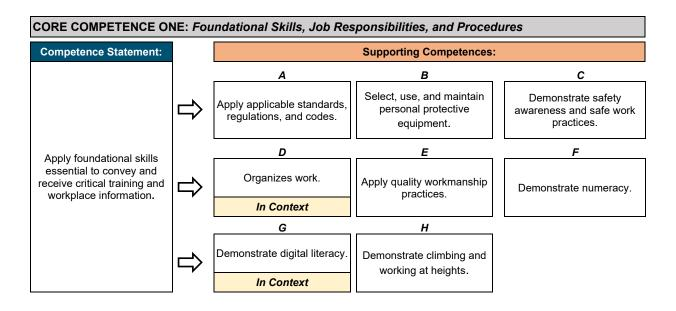
- Taxonomy I competences focus on recollection of facts, definitions, and principles.
- Taxonomy II competences are a procedural application of knowledge (i.e. reference to a step-by-step process).
- Taxonomy III competences deal with critical thinking and problem solving (i.e. diagnosis and analysis).

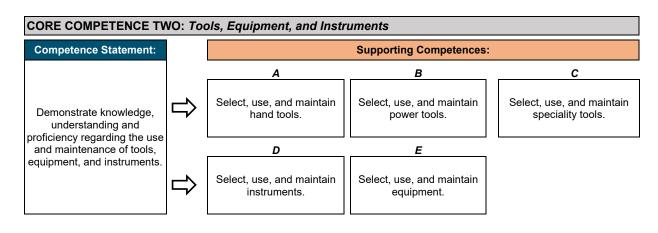
Course Content Overview

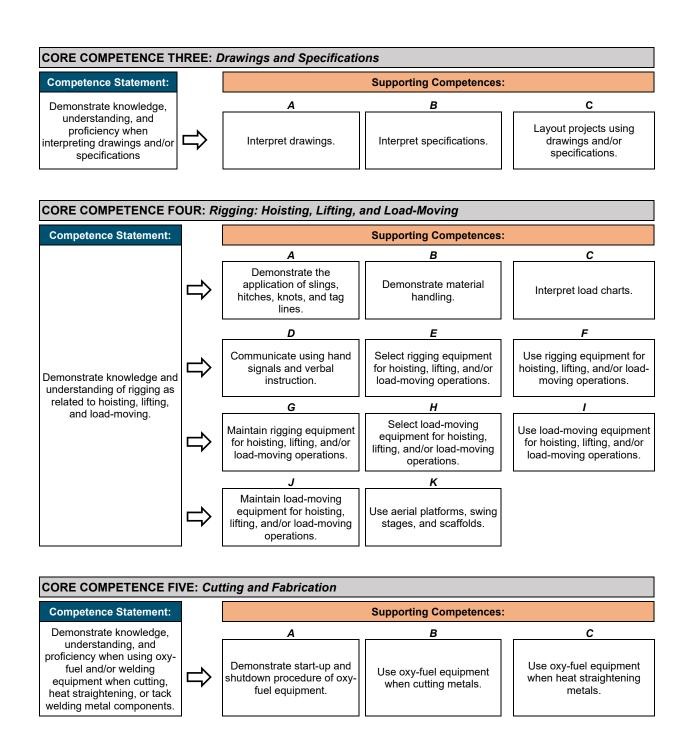


The term "In Context" indicates that the supporting competence will become integrated learning and/or utilized as a component of the competence statement. It will **not** have an assigned weighting and will **not** be assessed as an examination item.

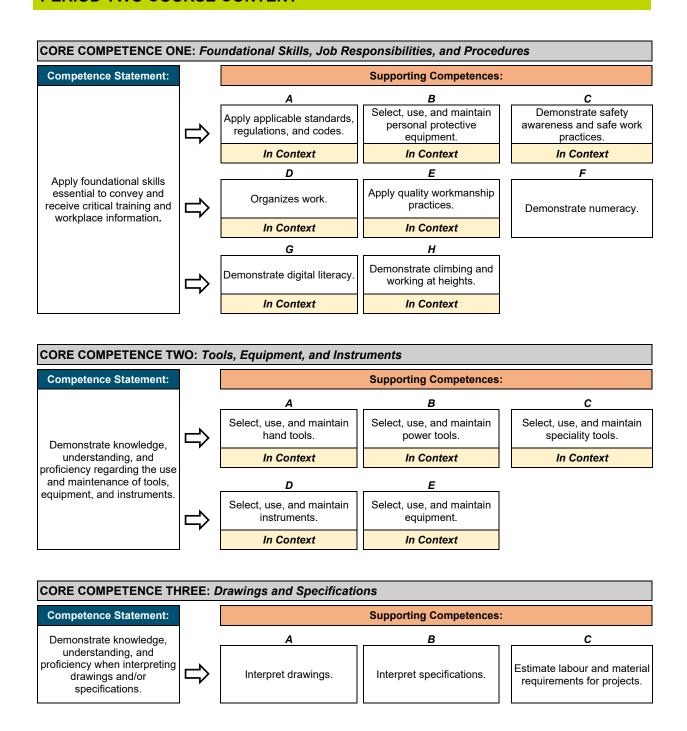
PERIOD ONE COURSE CONTENT

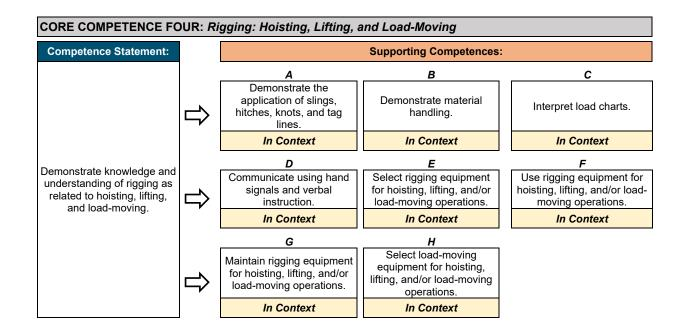






PERIOD TWO COURSE CONTENT





CORE COMPETENCE FIVE: Concrete Reinforcement **Competence Statement: Supporting Competences:** Demonstrate knowledge, Α С understanding, and proficiency when utilizing Place concrete Place specialized concrete Perform concrete and placing concrete reinforcement. reinforcement. reinforcement tying. reinforcement materials.

Period One Course Content

(6 weeks – 180 hours)

Period One Core Competences	Weighting
Foundational Skills, Job Responsibilities and Procedures	27%
Tools, Equipment, and Instruments	9%
Drawings and Specifications	10%
Rigging: Hoisting, Lifting and Load-Moving	28%
Cutting and Fabrication	26%

Core Competence 1: Foundational Skills, Job Responsibilities, and Procedures Weighting - 27%

An Ironworker utilizes a host of foundational skills and abilities that will enable them to understand and perform their job responsibilities and apply procedures for everyday activities.



These skills are absorbed, practiced, and honed through a combination of personal and professional learning environments and are essential tools in the learner's working portfolio.

They will assist the learner in making rational decisions and displaying positive behaviours to deal effectively with the demands and challenges of everyday life.

These supporting competences are observed, studied, and performed in all periods of the apprenticeship education program.



Apply foundational skills essential to convey and receive critical training and workplace information.

Core Competence 1: Foundational Skills, Job Responsibilities, and Procedures

Supp	porting Competence	Taxonomy	Weighting
1A.	Apply applicable standards, regulations, and codes.	I, II	16%
1B.	Select, use, and maintain personal protective equipment.	I, II	8%
1C.	Demonstrate safety awareness and safe work practices.	I, II	18%
1D.	Organizes work.		In Context
1E.	Apply quality workmanship practices.	I	2%
1F.	Demonstrate numeracy.	I, II, III	50%
1G.	Demonstrate digital literacy.		In Context
1H.	Demonstrate climbing and working at heights.	I, II	6%

Core Competence 2: Tools, Equipment, and Instruments Weighting – 9%



An Ironworker employs a variety of tools, equipment, and instruments throughout their working day. These items extend an individual's ability to perform activities and functions. Tools come in many forms and configurations and require training and knowledge to utilize them in a safe, effective, and intended manner.

This section will focus on knowledge and procedures associated with tools, equipment, and instruments. Components of this section will be dispersed, integrated, and incorporated throughout all periods of the apprenticeship education program.



Demonstrate knowledge, understanding and proficiency regarding the use and maintenance of tools, equipment, and instruments.

Core Competence 2: Tools, Equipment, and Instruments

Sup	porting Competence	Taxonomy	Weighting
2A.	Select, use, and maintain hand tools.	I, II	33%
2B.	Select, use, and maintain power tools.	I, II	33%
2C.	Select, use, and maintain speciality tools.	I, II	12%
2D.	Select, use, and maintain instruments.	I, II	11%
2E.	Select, use, and maintain equipment.	I, II	11%

Core Competence 3: Drawings and Specifications

Weighting - 10%



An Ironworker frequently utilizes drawings and specifications to complete projects. These documents provide multiple details, which may include clear instruction for the construction, maintenance or repair of a project or its components, dimensions of a projects individual or collective components, or a list of material required for the project. These documents are developed with a universal language that is learned and understood by skilled trade's professional.

This period will focus on the knowledge associated with the interpretation and relationship between drawings and specifications and will further instruct the learner in the sketching of objects.



Demonstrate knowledge, understanding, and proficiency when interpreting drawings and/or specifications.

Core Competence 3: Drawings and Specifications

Sup	porting Competence	Taxonomy	Weighting
3A.	Interpret drawings.	I	22%
3B.	Interpret specifications.	I	22%
3C.	Layout projects using drawings and/or specifications.	I, II	56%

Core Competence 4: Rigging: Hoisting, Lifting, and Load-Moving Weighting – 28%



An Ironworker completes many activities that require detailed knowledge of the fundamental principles and practicalities associated with the task of rigging.

This period will focus and instruct the learner in the knowledge and procedures associated with hoisting, lifting and/or load-moving.



Demonstrate knowledge and understanding of rigging as related to hoisting, lifting, and load-moving.

Core Competence 4: Rigging: Hoisting, Lifting, and Load-Moving

Supp	porting Competence	Taxonomy	Weighting
4A.	Demonstrate the application of slings, hitches, knots, and tag lines.	I, II	18%
4B.	Demonstrate material handling.	I, II	12%
4C.	Interpret load charts.	I	6%
4D.	Communicate using hand signals and verbal instruction.	I, II	6%
4E.	Select rigging equipment for hoisting, lifting, and/or load-moving operations.	I	6%
4F.	Use rigging equipment for hoisting, lifting, and/or load-moving operations.	I, II	6%
4G.	Maintain rigging equipment for hoisting, lifting, and/or load-moving operations.	I	2%
4H.	Select load-moving equipment for hoisting, lifting, and/or load-moving operations.	I	6%
41.	Use load-moving equipment for hoisting, lifting, and/or load-moving operations.	I, II	8%
4J.	Maintain load-moving equipment for hoisting, lifting, and/or load-moving operations.	I	6%
4K.	Use aerial platforms, swing stages, and scaffolds.	I, II	24%

Core Competence 5: Cutting and Fabrication

Weighting - 26%



An Ironworker may be assigned an activity that requires the use of heat, either to facilitate a straightening procedure or to accurately cut a specified length or shape from a metal stock material.

This period will focus on the knowledge and procedures to utilize oxy-fuel cutting equipment in a safe and efficient manner and provide the learner with a fundamental understanding associated with practices of heating and cutting metals.



Demonstrate knowledge, understanding, and proficiency when using oxy-fuel and/or welding equipment when cutting, heat straightening or tack welding metal components.

Core Competence 5: Cutting and Fabrication

Sup	porting Competence	Taxonomy	Weighting
5A.	Demonstrate start-up and shutdown procedure of oxy-fuel equipment.	I, II	42%
5B.	Use oxy-fuel equipment when heat cutting metals.	I, II	50%
5C.	Use oxy-fuel equipment when heat straightening metals.	I, II	8%

Period Two Course Content

(6 weeks - 180 hours)

Period Two Core Competences	Weighting
Foundational Skills, Job Responsibilities and Procedures	13%
Tools, Equipment, and Instruments	In Context
Drawings and Specifications	34%
Rigging: Hoisting, Lifting and Load-Moving	In Context
Concrete Reinforcement	53%

Core Competence 1: Foundational Skills, Job Responsibilities, and Procedures Weighting – 13%

An Ironworker utilizes a host of foundational skills and abilities that will enable them to understand and perform their job responsibilities and apply procedures for everyday activities.



These skills are absorbed, practiced and honed through a combination of personal and professional learning environments and are essential tools in the learner's working portfolio.

They will assist the learner in making rational decisions and displaying positive behaviours to deal effectively with the demands and challenges of everyday life.

These supporting competences are observed, studied and performed in all periods of the apprenticeship education program.



Apply foundational skills essential to convey and receive critical training and workplace information.

Core Competence 1: Foundational Skills, Job Responsibilities, and Procedures

Sup	porting Competence	Taxonomy	Weighting
1A.	Apply applicable standards, regulations, and codes.		In Context
1B.	Select, use, and maintain personal protective equipment.		In Context
1C.	Demonstrate safety awareness and safe work practices.		In Context
1D.	Organizes work.		In Context
1E.	Apply quality workmanship practices.		In Context
1F.	Demonstrate numeracy.	I, II, III	100%
1G.	Demonstrate digital literacy.		In Context
1H.	Demonstrate climbing and working at heights.		In Context

Core Competence 2: Tools, Equipment, and Instruments

Weighting - In Context



An Ironworker employs a variety of tools, equipment, and instruments throughout their working day. These objects extend an individual's ability to perform activities. They come in many forms and configurations and require training and knowledge to utilize in a safe and intended manner.

This section will focus on knowledge and procedures associated with tools, equipment, and instruments. Components of this section will be dispersed, integrated, and incorporated throughout all periods of the apprenticeship education program.



Demonstrate knowledge, understanding and proficiency regarding the use and maintenance of tools, shaping/shearing equipment, and instruments.

Core Competence 2: Tools, Equipment, and Instruments

Supporting Competence Ta		Taxonomy	Weighting
2A.	Select, use, and maintain hand tools.		In Context
2B.	Select, use, and maintain power tools.		In Context
2C.	Select, use, and maintain speciality tools.		In Context
2D.	Select, use, and maintain instruments.		In Context
2E.	Select, use, and maintain equipment.		In Context

Core Competence 3: Drawings and Specifications

Weighting - 34%



An Ironworker must accurately interpret information found in drawings and specifications. This will require knowledge associated with the formation and symbolism found on drawings or specifications, the procedure utilized to develop or layout information and/or employ critical thinking when making precise calculations or estimates related to the drawings or specifications.



Demonstrate knowledge, understanding, and proficiency when interpreting drawings, blueprints, and/or specifications.

Core Competence 3: Drawings and Specifications

Sup	porting Competence	Taxonomy	Weighting
3A.	Interpret drawings.	I, II, III	42%
3B.	Interpret specifications.	I, II	18%
3C.	Estimate labor and material requirements for projects.	I, II, III	40%

Core Competence 4: Rigging: Hoisting, Lifting, and Load Moving Weighting - In Context



An Ironworker must be able to hoist, lift and/or move objects and materials in a safe and effective manner. They are expected to interpret relevant information to guide them through the selection and use of rigging and its associated components.

This period of the apprenticeship education program will enable the learner to recall detailed information and procedures to performing structural and ornamental rigging operations.



Demonstrate knowledge and understanding of rigging as related to hoisting, lifting and load-moving.

Core Competence 4: Rigging: Hoisting, Lifting, and Load-Moving

Sup	porting Competence	Taxonomy	Weighting
4A.	Demonstrate the application of slings, hitches, knots, and tag lines.		In Context
4B.	Demonstrate material handling.		In Context
4C.	Interpret load charts.		In Context
4D.	Communicate using hand signals and verbal instruction.		In Context
4E.	Select rigging equipment for hoisting, lifting, and/or load-moving operations.		In Context
4F.	Use rigging equipment for hoisting, lifting, and/or load-moving operations.		In Context
4G.	Maintain rigging equipment for hoisting, lifting, and/or load-moving operations.		In Context
4H.	Select load-moving equipment for hoisting, lifting, and/or load-moving operations.		In Context

Core Competence 5: Concrete Reinforcement

Weighting - 53%



An Ironworker is often required to place and tied reinforcing material and perform posttensioning operations. This period will focus on the knowledge, procedure and critical thinking regarding placement and tying of reinforcing materials and the practice of posttensioning.



Demonstrate knowledge, understanding and proficiency when utilizing and placing concrete reinforcement materials.

Core Competence 5: Concrete Reinforcement

Sup	porting Competence	Taxonomy	Weighting
5A.	Place concrete reinforcement	I, II, III	44%
5B.	Place specialized concrete reinforcement.	I, II, III	28%
5C.	Perform concrete reinforcement tying.	I, II	28%

Taxonomy verb list

This is a list of commons verbs used to demonstrate the level and/or complexity of a given taxonomy. It is only intended as a guide and is not meant to exclude additional verbs.

Taxonomy I (Recall It)

Verbs

Identify	Explain
Describe	

Taxonomy II (Do It)

Verbs

Apply	Perform
Sketch	Install
Draw	Calibrate
Inspect	Analyze
Interpret	Design
Calculate	

Taxonomy III (Know It)

Verbs

Demonstrate	Repair
Operate	Grow
Maintain	Troubleshoot
Commission	Build
Service	Use

